



**RESULTS PRESENTATION FY 2021-22** 

88

# Safe Harbour



This presentation is strictly confidential and may not be copied, published, distributed or transmitted. The information in this presentation is being provided by Dhampur Bio Organics Limited (also referred to as the 'Company'). By attending the meeting where this presentation is being made or by reading the presentation materials, you agree to be bound by following limitations:

The information in this presentation has been prepared for use in presentations by the Company for information purposes only and does not constitute, or should be regarded as, or form part of any offer, invitation, inducement or advertisement to sell or issue, or any solicitation or initiation of any offer to purchase or subscribe for, any securities of the Company in any jurisdiction, including the United States and India, nor shall it, or the fact of its distribution form the basis of, or be relied on in connection with, any investment decision or any contract or commitment to purchase or subscribe for any securities of the Company in any jurisdiction, including the United States and India. This presentation does not constitute a recommendation by the Company or any other party to sell or buy any securities of the Company.

This presentation and its contents are not and should not be construed as a prospectus or an offer document, including as defined under the Companies Act, 2013, to the extent notified and in force) or an offer document under the Securities and Exchange Board of India (Issue of Capital and Disclosure Requirements) Regulations, 2009 as amended.

This presentation and its contents are strictly confidential to the recipient and should not be further distributed, re-transmitted, published or reproduced, in whole or in part, or disclosed by recipients directly or indirectly to any other person or press, for any purposes. In particular, this presentation is not for publication or distribution or release in any country where such distribution may lead to a breach of any law or regulatory requirement. No person is authorized to give any information or to make any representation not contained in or inconsistent with this presentation or and if given or made, such information or representation must not be relied upon as having been authorized by us. Receipt of this presentation constitutes an express agreement to be bound by such confidentiality and the other terms set out herein. Any failure to comply with this restriction may constitute a violation of applicable securities laws.

No representation or warranty, express or implied, is made as to, and no reliance should be placed on, the fairness, accuracy, completeness or correctness of the information or opinions contained in this presentation. Neither the Company nor any of its affiliates, advisors or representatives shall have any responsibility or liability whatsoever (for negligence or otherwise) for any loss howsoever arising from any use of this presentation or its contents or otherwise arising in connection with this presentation. The information set out herein may be subject to updating, completion, revision, verification and amendment and such information may change materially. This presentation is based on the economic, regulatory, market and other conditions as in effect on the date hereof. It should be understood that subsequent developments may affect the information contained in this presentation, which neither the Company nor its affiliates, advisors or representatives are under an obligation to update, revise or affirm.

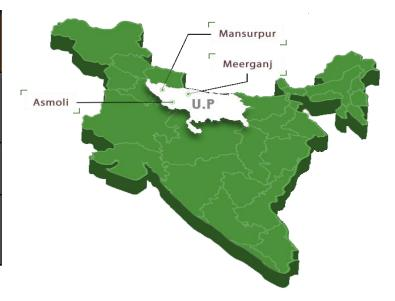
This presentation contains forward-looking statements based on the currently held beliefs and assumptions of the management of the Company, which are expressed in good faith and, in their opinion, reasonable. Forward-looking statements involve known and unknown risks, uncertainties and other factors, which may cause the actual results, financial condition, performance, or achievements of the Company or industry results, to differ materially from the results, financial condition, performance or achievements expressed or implied by such forward-looking statements. Unless otherwise indicated, the information contained herein is preliminary and indicative and is based on management information, current plans and estimates. Industry and market-related information is obtained or derived from industry publications and other sources and has not been independently verified by us. Given these risks, uncertainties and other factors, recipients of this document are cautioned not to place undue reliance on these forward-looking statements. The Company disclaims any obligation to update these forward-looking statements to reflect future events or developments.

THIS PRESENTATION IS NOT AN OFFER FOR SALE OF SECURITIES IN INDIA OR ELSEWHERE.

# **DBO Manufacturing Facilities**

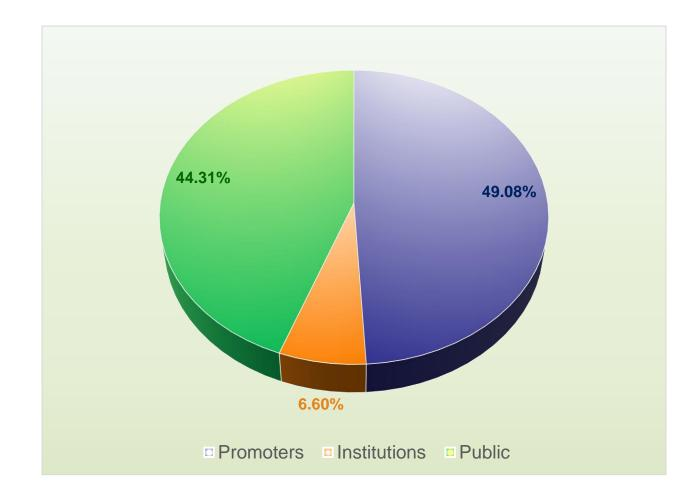


Plants	Locations
DBO Unit Asmoli	District Sambhal, Village Asmoli, Moradabad, Uttar Pradesh – 244304
DBO Unit Mansurpur	District Muzzafarnagar, Uttar Pradesh- 251203
DBO Unit Meerganj	Sindhauli Road, Meerganj, District Bareilly, Uttar Pradesh - 203504



Capacity	Consolidated	DBO Unit Asmoli	DBO Unit Mansurpur	DBO Unit Meerganj
Sugar Crushing (TCD)	22,000	9,000	8,000	5,000
Sugar Refinery (TPD)	2,000	1,100	900	
Raw Sugar (TPD)	800	-	-	800
Bio Fuels & Spirits (LPD)	2,50,000	2,50,000	-	-
Renewable Energy (MWh)	95.5	43.5	33	19







### (₹ in Crores)

Particulars	FY 2021-22	FY 2020-21
Revenues	1,540.88	2,070.18
EBIDTA	190.19	
EBIDTA Margin	12.34%	9.10%
Depreciation	30.79	25.96
EBIT	159.40	162.46
EBIT Margin	10.34%	7.85%
Interest	30.10	40.64
Profit Before Exceptional Items and Tax	133.31	121.82
Profit Before Tax and after Exceptional Items	129.30	106.32
Profit After Tax	103.62	75.41
EPS (₹/Share)	15.61	11.36



		(₹ in Crores)
Particulars	FY 2021-22	FY 2020-21
Share Capital	66.39	66.39
Other Equity	818.44	714.55
Net Worth	884.83	780.94
Long Term Borrowings	109.50	95.63
Other Liabilities (Incl. Deferred Tax Liabilities)	54.27	52.98
Total Liabilities	1048.60	929.55
Property, Plant & Equipment	683.87	619.71
Investment	6.62	10.63
Other Assets	94.51	28.39
Current Assets	1,203.18	879.91
Less: Current Liabilities	939.59	609.09
Net Assets	1048.60	929.55



- The Company repaid long term loans of ₹48.59 crores during FY22.
- Long Term Loans stood at ₹168.40 crores including Soft loan of ₹77.99 crores, SDF loan of ₹4.18 crores and loan of ₹86.22 Crores at concessional rate of interest, as on March 31, 2022.
- Working Capital Loans as on March 31, 2022 stood at ₹664 Crores, against ₹ 270.47 Crores as on March 31, 2021. Higher working capital o/s as on March 31, 2022 is due to accelerated cane price payment.
- Long Term Debt-Equity ratio at 0.18 times as on March 31, 2022 against 0.16 times as on March 31, 2021.
- Current Ratio (incl. current maturities of Long term loans) stood at 1.28 as on March 31, 2022
- Ratings of the Company is under process by CARE.



### (₹ in Crores)

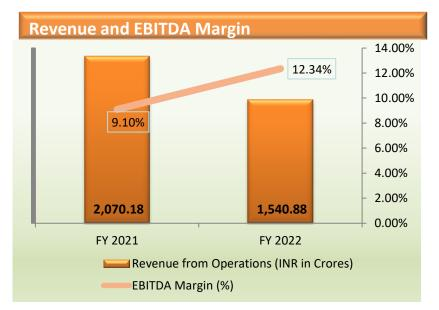
Revenues (₹ crore)	12M FY22	12M FY21	Growth (Y-O-Y)
Sugar	1,592.14	2,005.66	-21%
Bio-Fuels & Spirits	259.35	190.33	36%
Renewable Energy	199.00	213.22	-7%

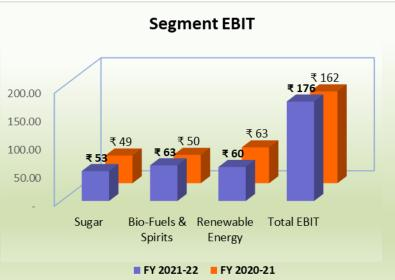
PBIT (₹ crore)	12M FY22	12M FY21	Growth (Y-O-Y)
Sugar	52.91	48.81	8%
Bio-Fuels & Spirits	63.04	50.15	26%
Renewable Energy	60.10	63.45	-5%

### **Financial Performance**









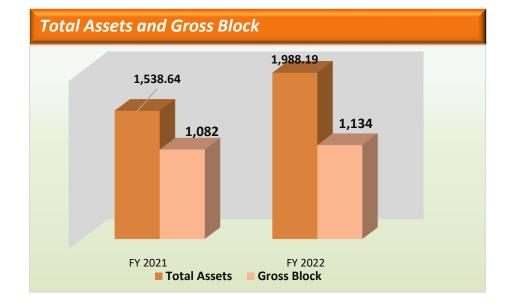




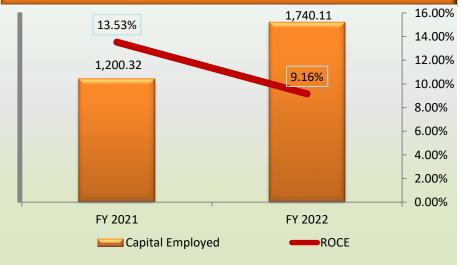
### **Balance Sheet Highlights**

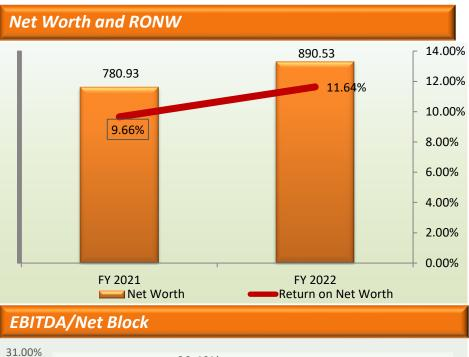
Champur Dhampur Bio Organics Ltd.

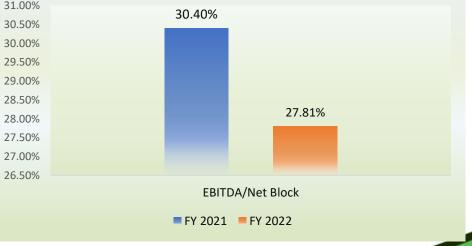
#### (₹ in Crores)



#### Capital Employed and ROCE















Particulars	Cane Crushed (Net) <sup>#</sup>	Sugar Production <sup>#</sup>	Recovery % (Net)	Sugar Sales <sup>#</sup>	White Sugar Realizations (₹/kg)
12M FY22	40.32	3.97	10.23	3.63	35.48
12M FY21	41.55	4.49	10.81	5.32	33.00
					#Lac Tonnes

Sugar Cane crushed includes 1.53 lac tonnes of cane diverted towards syrup derived Ethanol.

- Sacrifice of 0.63 lac tonnes of sugar in B Heavy molasses in FY 22 as compared to 0.25 lac tonnes in FY 21.
- Sugar Sale in FY22 includes exports of raw Sugar of 0.68 lac tonnes against export of 0.40 lac tonnes last year.
- Closing Stock of Sugar as on March 31, 2022 increased to 2.58 Lac Tonnes valued at ₹ 32.76/kg vis-à-vis sugar stock of 1.98 lac tonnes valued at ₹ 30.52/per keg as on March 31, 2021.
- Despite lower sugar sales volume by 32%, EBIT of Sugar Segment increased from ₹ 48.42 Cr to ₹ 53.31 Cr due to operational efficiencies.

### **Domestic Sugar Scenario**

- All India sugar production for Sugar Season 21-22 is expected to be around 35.8 Mn tonnes after accounting for sugar diversion towards production of ethanol. Sugar Exports expected to be 9+ Mn tonnes
- Closing stock at end of Sugar Season 21-22 is expected to be around 6.5 Mn tonnes.
- Sugar Cane Price :

➢ Fair & Remunerative Price (FRP) for procurement of Sugarcane is announced by GOI, presently FRP for the sugar season 2021-22 stood at Rs. 2900 per Ton (linked to a basic recovery of 10%).

State Advised Price (SAP) for sugarcane procurement is announced by the State Govt of Uttar Pradesh every year. SAP for sugar season 2021-22 for Uttar Pradesh stood at ₹3500/Ton (Early Cane Variety).

> Minimum Selling Price, announced by the GOI stood at Rs. 31000 per Ton.

- At present, GOI releases sugar sales quota for each sugar factory for every month.
- There is no export subsidy for Sugar Season 2021-22.
- Sugar Exports from India brought under government approval route.







RUTON

Burnin



	RS/ Ethanol (lac	Avg. Sales	
Particulars	Production	Sales	Avg. Sales Realization
12M FY22	456.03	462.76	56.07
12M FY21	351.76	353.06	51.89

- The company expanded distillery capacity by 100,000 LPD to 250,000 LPD (for CH)
- The Company manufactured 120.38 lac BL syrup derived Ethanol and sold 119.60 Lac BL at an average sale realization of ₹ 63.20/BL.
- The Company manufactured 305.79 lac BL of B-Heavy derived Ethanol and sold 295.85 Lac BL at an average sale realization of ₹ 57.76/BL during FY22 vis-a –vis 305.43 lac BL production and sale of 300.76 lac BL at average realization of ₹ 55.13/BL during FY21.
- The Company sold 47.31 Lac BL of C-Heavy derived ENA/Ethanol at average sale realization of ₹ 27.46/BL vis-a-vis 52.30 Lac BL sold at ₹ 33.25/BL during last year.
- Bio-fuel & spirits segment contributed revenue of ₹ 259.35 crores and EBIT of ₹ 63.04
  Crores during FY22 vis-à-vis to ₹ 190.33 crores and EBIT of ₹ 50.15 Crores during FY21.

# **Bio-Fuels & Spirits Scenario**




- Under the National Bio-Fuel policy announced by the Government of India, Ethanol Blending Program (EBP) aims to increase ethanol blend level with petrol to 20% by 2025. Supply of around 10 bn litres of ethanol is required to achieve the 20% blending.
- New Bio-Fuel Policy allowing manufacturing of ethanol from B-heavy molasses (Sugar Sacrifice) as well as from direct sugar cane juice.
- OMCs contracted for supply of 435.8 crore litres ethanol by sugar mills during ethanol year 2021-22.
- GOI is providing incentives by way of Interest subvention for capacity expansion for production of Ethanol.
- GOI has announced Ethanol sale prices as under:

Basic price of ethanol, derived out of C heavy molasses, stands at ₹46.66/litre (ex mill) for supply period from 1st December 2021 to 30th November 2022.
 Basic price of ethanol, derived out of B heavy molasses, stands at ₹59.08/litre (ex mill) for supply

period from 1st December 2021 to 30th November 2022.

>Basic price of ethanol, derived out of sugar cane juice, stands at ₹63.45/litre (ex mill) for supply period from 1st December 2021 to 30th November 2022.






Particulars	Power Generation <sup>#</sup>	Power Export to UPPCL <sup>#</sup>	Realizations (₹/unit)
12M FY22	31.75	14.50	3.18
12M FY21	35.99	17.41	3.05

#Crore units

- *Power operations continued to be carried out in an efficient manner.*
- Surplus power being supplied to UPERC.
- Renewable power plants being operated at reduced capacity for lesser no of days due to lower tariff. The Company is optimizing revenue by selling of surplus bagasse.

### Brand

- India's one of the first Sulphurless sugar, launched under the brand Dhampure, more than 2 decades ago.
- Dhampure is a prominent brand now with strong presence in FMCG segment, including on Ecom platforms.
- Recently, awarded as Prestigious Brand.







# Specialty Sugars...









# THANK YOU

Corp. Office: Second Floor, Plot No. 201, Okhla Industrial Estate, Phase III, New Delhi - 110 020, India, Tel: +91-11- 6905 5200, Email: corporateoffice@dhampur.com, Website: www.dhampur.com